Note: Key data/information in this sample page is hidden, while in the report it is not.

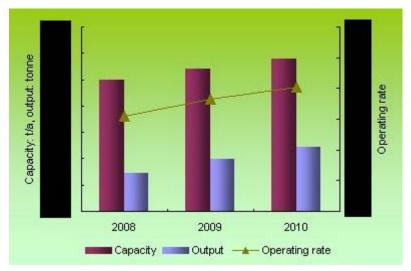
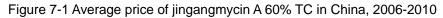
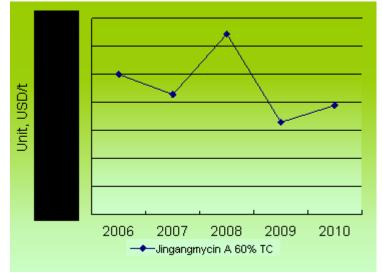




Table 5-1 Capacity and output of jingangmycin technical producers in China, 2008-2010, capacity: t/a, output: tonne

No.	Manufacturers	Capacity, '10	Output '10	Capacity '09	Output '09	Capacity '08	Output '08
1	Qianjiang Biochemical	XXX	XXX	XXX	XXX	XXX	XXX
2	XXX	200	XXX	XXX	XXX	XXX	XXX
3	XXX	XXX	110	XXX	XXX	XXX	XXX
4	XXX	XXX	XXX	300	XXX	XXX	XXX
5	XXX	XXX	XXX	XXX	15	XXX	XXX
	Total	XXX	ххх	ххх	ххх	ххх	XXX





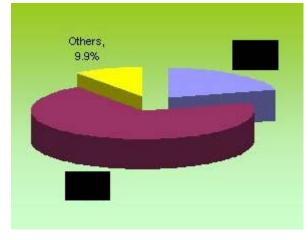


Figure 8-1 Consumption structure of jingangmycin by crops in China, 2010

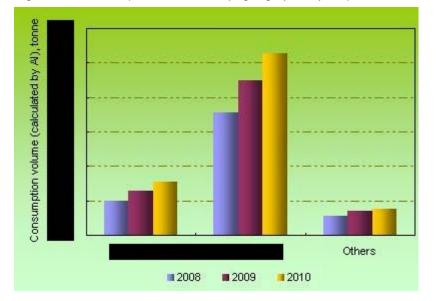


Figure 8-2 Consumption situation of jingangmycin by crops in China, 2008-2010

